

- ✓ The house seats 722 with a slight rake.
- ✓ The light & sound booth is located in the rear of the house.
- ✓ The stage is raised to 42" with two staircases at either wall.






- The stage has a rounded apron with a crimson main drape that closes from the sides. The pulley is on stage left.
- ✓ Acting space on the apron is 16'0" at center, down to 12'0" at the sides.




FRONT OF CURTAIN

- ✓ There is glow tape marking the edge of the stage.
- ✓ There is a center line marked in blue masking tape.
- √ 16'0" from Grand Drape to downstage edge at center.
- ✓ 12'0" from Grand Drape to downstage edge at the sides.




- ✓ The acting space from Go Line Stage Left to Go Line Stage Right is 36'6".
- ✓ The Grand Drape may be opened to 40'0".
- ✓ There is a mid-stage traveler.
- ✓ There is a leg between the Grand Drape and the midstage traveler.



SIDE TO SIDE.

- ✓ 34'6" from Upstage Go Line to the downstage edge of the stage.
- ✓ 28'6" from the Midstage Go Line to the downstage edge of the stage.



PLAYING SPACE

✓ There is a 5'0" wide space behind the back traveler



- ✓ There is an additional crossover backstage.
- ✓ This area will also be used to hold set for the following production.



BACKSTAGE CROSSOVER

- ✓ Our stage will accommodate set pieces up to 11'6" tall.
- ✓ Anything about this height will risk hitting objects on the batons.



- ✓ 16'0" from Go Line to Stage Wall
- ✓ 7'6" from the edge of the curtain to the Stage Wall
- ✓ Pulleys are located Stage Left.



STAGE WINGS

- ✓ Sound effects may be played through a CD player or a Stereo 3.5 mm jack.
- ✓ If you plan to use microphones, please bring your own portable system.
- ✓ You may not plug into the house system.



- ✓ We have an Innovator Lighting Console.
- ✓ Stage lighting will be set into 9 zones DR, D, DL, R, C, L, UR, U, UL.
- There will also be a downstage, mid stage, upstage, and full wash.
- ✓ Red, Blue, and Green Strip lights are located Upstage.
- ✓ There is NO Cyclorama.
- ✓ You may not program cues into the board.
- ✓ There are two Spotlights located above the booth.



- There are two identical Loading doors leading to the stage.
- ✓ 10'0" width
- ✓ 11'6" height
- ✓ The door is elevated 4'0" from the ground



LOADING DIMENSIONS

- ✓ There is NO communication system from the booth to the Spot Lights or backstage.
- ✓ The Stage is painted black.
- ✓ You may choose either the rear or mid-stage Go Line. You may not use the area behind the line you choose as Playing Space.
- ✓ The multipurpose building (located next to the theatre) will be used as dressing areas. Each school will have access to this space one hour prior to performing.
- This area is the size of a half gym and has boys and girls dressing and restrooms.
 Mirrors are in the restrooms only, please plan accordingly.
- ✓ There is not a covered walkway to the Theatre. Please make appropriate plans in the event of inclimate weather.
- ✓ Please remove all items from this area when you move over to the theatre.

- One side of the multipurpose will be a general area allowing multiple productions to prepare throughout the day.
- ✓ The opposite area will be available one hour prior to the performance time of the next show. This area will also have an electric piano for vocal warm ups.
- ✓ There are two corridors that connect the rear of the house with the stage.
- ✓ The garage doors on either side and the rear of the stage are quite loud when bumped. Please make your cast and crew aware.

